Technical sheet:

# **MRT 3570**

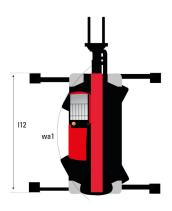
#### **VISION** +

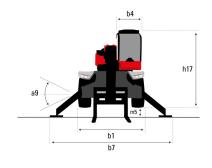


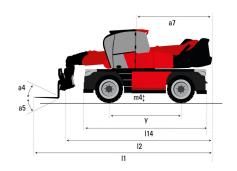


<u> </u>	<b>MRT 3570</b> Created on January 18, 2023 at 5:55:17 p.m.
Capacities	Metric
Max. capacity	7000 kg
Max. lifting height	34.70 m
Max. outreach	28 m
Weight and dimensions	
Overall length (with forks)	I1 10.06 m
Length to face of forks	12 8.86 m
Overall width	b1 2.50 m
Overall height	h17 3.26 m
Overall cab width	b4 0.96 m
Ground clearance	
	m4 0.36 m
Wheelbase	y 3.75 m
Tilt-up angle	a4 13 °
Filt-down angle	a5 108 °
Furret rotation	360 °
Overall weight	23800 kg
Forks length / width / section	I / e / s 1200 mm x 125 mm x 60 mm
Wheels	
Standard tyres	17,5_R25
Drive wheels (front / rear)	2/2
Steering mode	2 wheel steer, 4 wheel steer, Crab mode
Stabilisers Stabil	
Stabs Type	Telescopic Triplex
Controls with stabs	Stabs Commands Individual or Simultaneous
Engine	
Engine brand	Yanmar
Engine norm	Stage V / Tier 4
Engine model	4TN107FTT-6SMU2
.C. Engine power rating / Power (kW)	211 Hp / 155 kW
Max. torque / Engine rotation (min)	805 Nm @ 1500 rpm
Number of cylinders - Capacity of cylinders	4 - 4567 cm³
Engine cooling system	Water cooled
Number of batteries / Battery / Batteries capacity	2 x 12 V / 120 Ah
Battery starting current	(EN)850 A
Transmission	
Transmission type	Hydrostatic with CVT
Gearbox	Speedshift
Max. travel speed	40 km/h
Orawbar pull (Laden)	9300 daN
Parking brake	Automatic negative parking brake
Service brake	Oil-immersed multi-discs braking on front & rear a
Performances	On minicised main dises blaking on front wieth a
Gradeability (laden / unladen)	29 % / 38.70 %
	25 % / 30.70 %
Hydraulics	Madalla disela comentarione
Hydraulic pump type	Variable displacement pump
Hydraulic flow	185 l/min
Hydraulic Pressure	350 bar
Fank capacities	
Engine oil	13
łydraulic oil	300 l
uel tank	320
Diesel Exhaust fluid (AdBlue® type)	24
Noise and vibration	
Noise at driving position (LpA)	68 dB
Environmental noise (LwA)	109 dB
Vibration to whole hand/arm	< 2.50 m/s²
Miscellaneous	
Steering wheels (front / rear)	2/2
Controls	2 Joysticks
Safety cab homologation	Cabin ROPS - FOPS Level 2
Attachment recognition system (E-Reco)	Standard

## MRT 3570 - Dimensional drawing





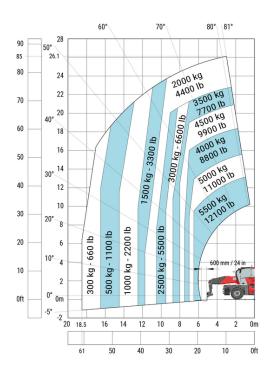


Other data	
Length of frame	
Wheelbase	
Ground clearance	
Counterweight offset (turret at 90°)	
Tilt-up angle	
Tilt-down angle	
Overall length at stabilisers	
External turning radius (over tyres)	
Overall width with stabilisers extended	
Overall height	
Frame levelling corrector	
Ground clearance under front tires on stabilizers	

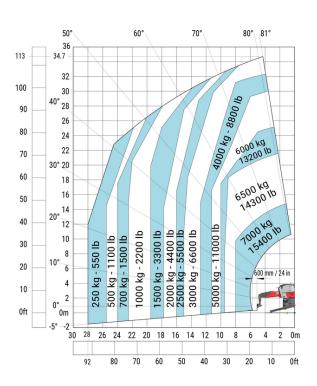
	Metric
114	6.80 m
у	3.75 m
m4	0.36 m
a7	3.75 m
a4	13 °
a5	108 °
l12	6.50 m
Wa1	5.06 m
b7	7.42 m
h17	3.26 m
a9	+/- 8 °
m5	0.44 m

### MRT 3570 - Load chart

# Machine on tyres with forks Metric

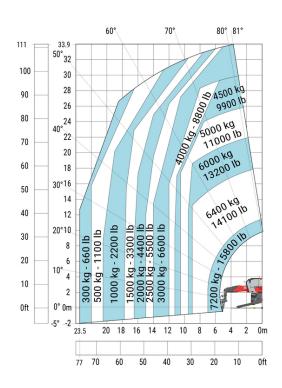


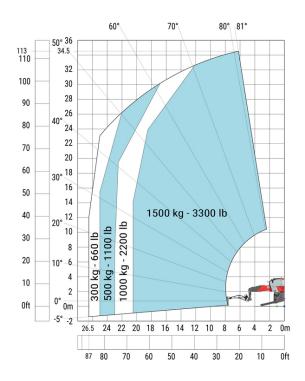
### Machine on lowered stabilisers with forks Metric



Machine on lowered stabilisers with winch 7200 kg (metric)

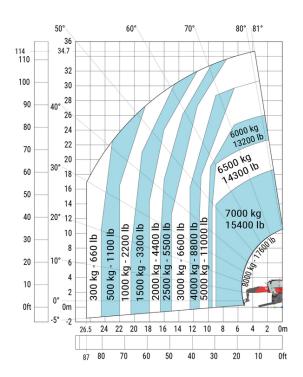
Machine on lowered stabilisers with 1500 kg jib Metric

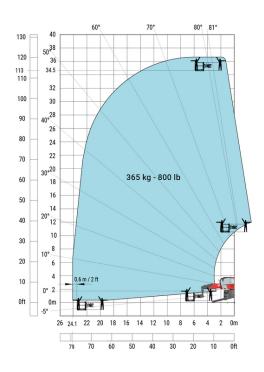




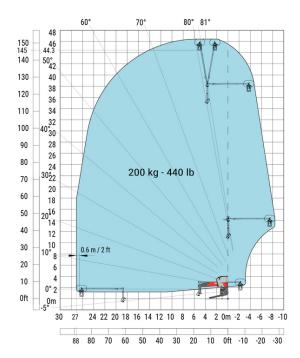
Machine on lowered stabilisers with hook 9000 kg (Metric)

Machine on lowered stabilisers with 365 kg platform Metric





# Machine on lowered stabilisers with 3D positive Metric







#### **Head Office**

B.P. 249 - 430 rue de l'Aubinière 44150 Ancenis Cedex - France Tel: +33 (0)2 40 09 10 11 - Fax: +33 (0)2 40 09 10 97 www.manitou.com



This publication provides a description of the configuration versions and options for Manitou products, which may differ for equipment. The equipment presented in this brochure may be part of a series, as an option, or it may not be available, depending on the versions. Manitou reserves the right, at any time and without notice, to amend the specifications described and represented. The specifications provided do not bind the manufacturer. For more details, please contact your Manitou agent. This is not a contractually binding document. The presentation of the products is not contractually binding. List of specifications non-exhaustive. The logos as well as the visual identity of the company are owned by Manitou and cannot be used without authorisation. All rights reserved. The photos and diagrams contained in this brochure are only provided for consultation and information purposes.

MANITOU BF SA - Limited company with board of directors - Share capital: 39,668,399 euros - 857 802 508 RCS Nantes