Technical sheet:

MRT 1845 115

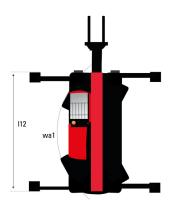
VISION

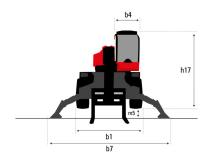


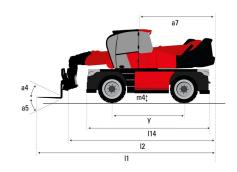


| | Metric |
|-------|---|
| | 4500 kg |
| | 18 m |
| | 15.20 m |
| | |
| l1 | 7.26 m |
| 12 | 6.06 m |
| | 2.42 m |
| | 3.04 m |
| | 0.96 m |
| | 0.37 m |
| | 2.43 m |
| • | 2.43 III 10 ° |
| | |
| a5 | 107 ° |
| | 400 ° or 360 ° |
| | 14100 kg |
| 1/e/s | 1200 mm x 125 mm x 50 mm |
| | |
| | 405/70-20 |
| | 2 / 2 |
| | 2 wheel steer, 4 wheel steer, Crab mode |
| | |
| | Wing Type |
| | Stabs Commands Individual or Simultaneous |
| | |
| | Deutz |
| | Stage V / Tier 4 |
| | TCD 3.6 L4 |
| | 116 Hp / 85 kW |
| | 460 Nm @ 1600 rpm |
| | 4 - 3620 cm³ |
| | Water cooled |
| | 2 x 12 V / 120 Ah |
| | |
| | (EN)850 A |
| | |
| | Hydrostatic |
| | 2 2 |
| | 40 km/h |
| | 9700 daN |
| | Automatic negative parking brake |
| | Oil-immersed multi-discs braking on front & rear ax |
| | |
| | 46.60 % / 50.90 % |
| | |
| | Variable displacement pump |
| | 116 l/min |
| | 275 bar |
| | |
| | 11 |
| | 144 l |
| | 130 |
| | |
| | 11 l |
| | (A ID |
| | 68 dB |
| | 106 dB |
| | < 2.50 m/s² |
| | |
| | 2 / 2 |
| | |
| | 2 Joysticks Cabin ROPS - FOPS Level 2 |
| | I1 I2 b1 h17 b4 m4 y a4 a5 |

MRT 1845 115 - Dimensional drawing





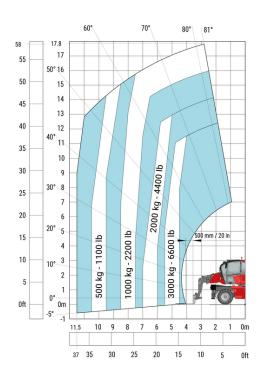


| Other data |
|---|
| Length of frame |
| Wheelbase |
| Ground clearance |
| Counterweight offset (turret at 90°) |
| Tilt-up angle |
| Tilt-down angle |
| Overall length at stabilisers |
| External turning radius (over tyres) |
| Overall width with stabilisers extended |
| Overall height |
| Ground clearance under front tires on stabilizers |

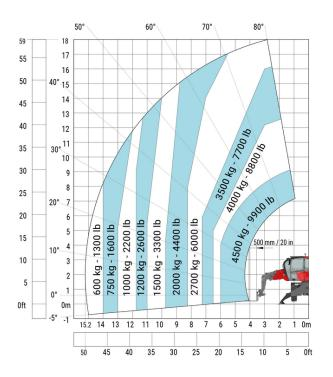
| | Metric |
|-----|--------|
| l14 | 4.67 m |
| у | 2.43 m |
| m4 | 0.37 m |
| a7 | 2.50 m |
| a4 | 10 ° |
| a5 | 107 ° |
| l12 | 4.41 m |
| Wa1 | 3.92 m |
| b7 | 4.01 m |
| h17 | 3.04 m |
| m5 | 0.18 m |

MRT 1845 115 - Load chart

Machine on tyres with forks Metric

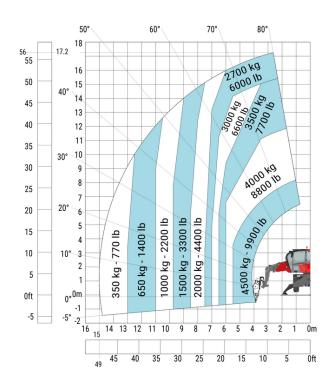


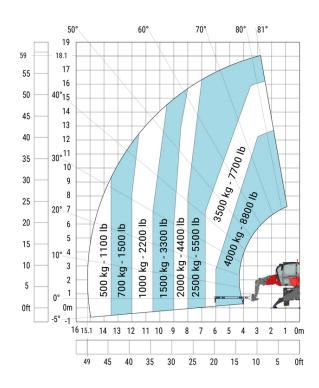
Machine on lowered stabilisers with forks Metric




Machine on lowered stabilisers with winch 5000 kg Metric

Machine on lowered stabilisers with 4000 kg jib (Metric)

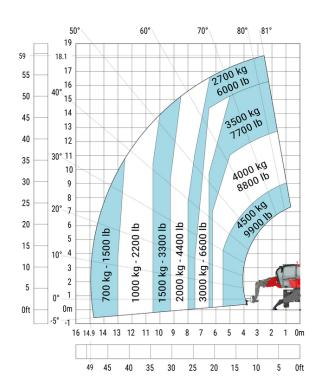




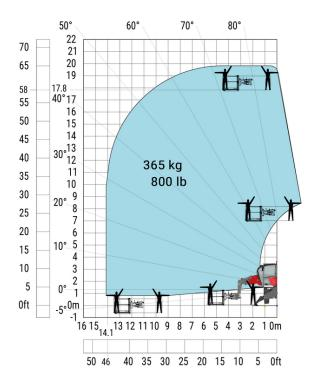
Machine on lowered stabilisers with 1500 kg jib with winch (Metric)

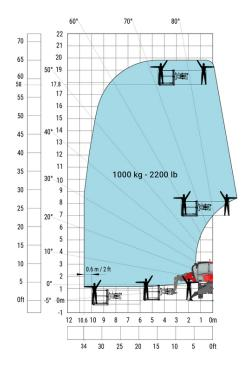


Machine on lowered stabilisers with hook 5000 kg (Metric)



Machine on lowered stabilisers with 365 kg platform Metric Machine on lowered stabilisers with 1000 kg platform Metric









Head Office

B.P. 249 - 430 rue de l'Aubinière 44150 Ancenis Cedex - France Tel: +33 (0)2 40 09 10 11 - Fax: +33 (0)2 40 09 10 97 www.manitou.com



This publication provides a description of the configuration versions and options for Manitou products, which may differ for equipment. The equipment presented in this brochure may be part of a series, as an option, or it may not be available, depending on the versions. Manitou reserves the right, at any time and without notice, to amend the specifications described and represented. The specifications provided do not bind the manufacturer. For more details, please contact your Manitou agent. This is not a contractually binding document. The presentation of the products is not contractually binding. List of specifications non-exhaustive. The logos as well as the visual identity of the company are owned by Manitou and cannot be used without authorisation. All rights reserved. The photos and diagrams contained in this brochure are only provided for consultation and information purposes.

MANITOU BF SA - Limited company with board of directors - Share capital: 39,668,399 euros - 857 802 508 RCS Nantes