Technical sheet

MLT 420 60 H

Telescopic Loader





Capacities Max. capacity Max. lifting height Max. outreach Reach at max. height Breakout force with bucket Weight and dimensions Unladen weight (with forks) m4 - Ground clearance 12 - Overall length to carriage (with hitch) y - Wheelbase

b4 - Overall width of cab b1 - Overall width

h17 - Overall height a4 - Crowd angle

Wa1 - External turning radius (over tires)

Standard tires

a5 - Dump angle

Performances

Lifting Lowering

Extension

Retraction

Crowd Dump

Engine

Brand / Type

Number of cylinders -Cubic capacity

Power

Max. torque

Laden drawbar pull

Reversible fan

Cooling system

Transmission

Type

Number of gears (forward/reverse)

Max. travel speed

Differential lock

Parking brake

Hydraulics

Hydraulic pump type

Hydraulic flow

Hydraulic pressure

Tank capacities

Hydraulic oil

Fuel

Imperial (Metric)

4,400 lbs. (2000 kg)

14 ft 3 in (4.35 m)

8 ft 8 in (2.65 m)

3 ft 3 in (1 m)

4,239 ft-lbs. (1886 daN)

9,237 lbs. (4190 kg)

9 in (0.24 m)

11 ft 11 in (3.64 m)

7 ft. (2.13 m)

2 ft 7 in (0.85 m)

4 ft 11 in (1.49 m)

6 ft 6 in (1.97 m)

12°

116°

10 ft (3.06 m)

12-16.5 12PR

5 s

3.50 s

4.80 s

3 s

3.30 s

2.70 s

Kubota V2607-CR-E5B Stage 5

4 - 159.58 in3 (2615 cm3)

57 hp (42 kW)

128 ft-lbs. (174 Nm) at 1600 rpm

6,407 ft-lbs. (2850 daN)

Standard

2 radiators (water + hydraulic oil)

Hydrostatic

15.5 mph (25 km/h)

Limited slip differential on front axle

Automatic negative parking brake

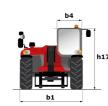
Gear pump

20.34 gpm (77 l/min)

3,408 psi (235 bar)

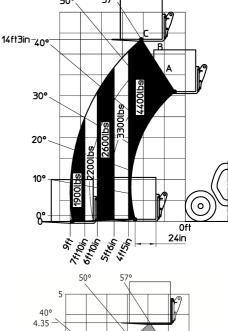
15.4 gal (70 l)

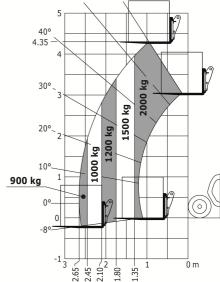
13.2 gal (60 l)





Machine on tires with forks based on a 24" load center per ANSI /ITSDF B56.6-2011





STANDARD EOUIPMENT

- Air Suspension Seat
- Auto-Cleaning Reversible Fan
- **Auxiliary Hydraulics Flow Control**
- **Boom Tip Auxiliary Hydraulics**
- Cab Wipers Front, Roof and Rear
- Limited Continuous Auxiliary Hydraulic Flow
- Easy Connect System (ECS)
- Easy Link Module
- Enclosed Cab with Heat, Defrost, and A/C
- **Engine Block Heater**
- Hand Throttle
- Hydraulic Attachment Locking
- JSM Joystick Control
- LED Work Lights Front, Rear and Boom
- Roof and Windshield Sunshade
- Speed Limit Control
- Tilt & Telescope Steering Column
- USB Bluetooth radio w/ integrated microphone

AVAILABLE OPTIONS

- Cold Weather T32 Hydraulic Oil
- **Dual Hydraulic Auxiliary Lines**
- Return to Tank Hydraulic Line
- Windsheild Guard

