Technical sheet:

MHT 10135 ST5

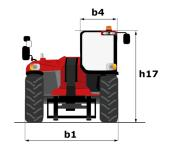


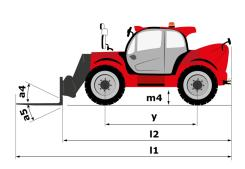


	MHT 10135 ST5 Created on 18 January 2023 at 19.28.	20 01
Capacities	Metric	
Max. capacity	13500 kg	
Load centre of gravity	c 600 mm	
Max. lifting height	9.60 m	
Max. outreach	5.20 m	
Weight and dimensions		
Overall length	I1 7.35 m	
Unladen weight (with forks)	19900 kg	
Ground clearance	m4 0.43 m	
Wheelbase	y 3.37 m	
Length to face of forks	12 6.15 m	
Overall width	b1 2.54 m	
Overall height	h17 2.99 m	
Overall cab width	b4 0.95 m	
	a5 104°	
Tilt-down angle		
Tilt-up angle	a4 12 °	
External turning radius (over tyres)	Wa1 5.35 m	
Forks length / width / section	I / e / s 1200 mm x 180 mm / 75 mm	
Frame levelling corrector	a9 9°	
Wheels		
Standard tyres	17,5_R25	
Number of front wheels / rear wheels	2/2	
Drive wheels (front / rear)	2/2	
Steering mode	2 wheel steer, 4 wheel steer, Crab mod	e
Engine		
Engine brand	Yanmar	
Engine norm	Stage V / Tier 4	
Engine model	4TN107FTT-6SMU1	
Number of cylinders / Capacity of cylinders	4 - 4567 cm³	
I.C. Engine power rating / Power (kW)	173 Hp / 127 kW	
Max. torque / Engine rotation	805 Nm@1500 rpm	
Engine cooling system	Water	
Number of batteries	2	
Battery / Batteries capacity	12 V / 120 Ah	
Drawbar pull (Laden)	11770 daN	
Transmission		
Transmission type	Hydrostatic	
Number of gears (forward / reverse)	2/2	
Max. travel speed	30 km/h	
Parking brake	Automatic negative parking brake	
Service brake	Oil-immersed multi-discs braking on front & re	ar axles
Gradeability (laden / unladen)	32.40 % / 55.40 %	ai axico
Hydraulics	02.40 % 00.40 %	
Hydraulic pump type	Variable displacement pump	
Hydraulic flow - Pressure	185 l/min - 350 bar	
Tank capacities	163 I/IIIII - 330 Dai	
Engine oil	13	
Hydraulic oil	290	
•		
Fuel tank	3151	
Diesel Exhaust fluid (AdBlue® type)	24	
Miscellaneous		
Safety cab homologation	Cabin ROPS - FOPS Level 2	
Controls	JSM	

MHT 10135 ST5 - Dimensional drawing

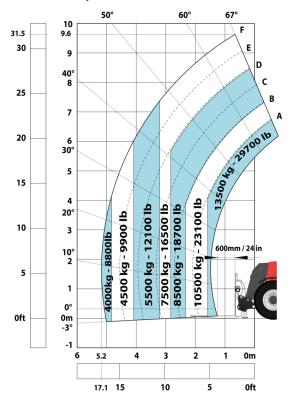




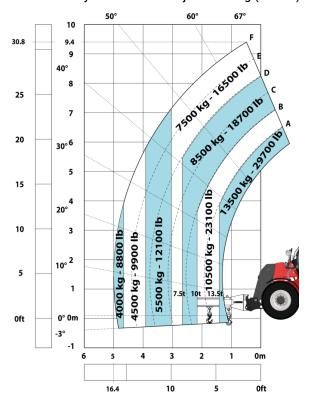


MHT 10135 ST5 - Load chart

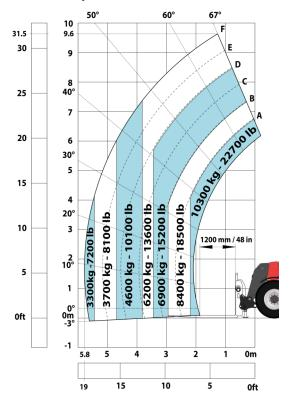
Machine on tyres with forks LC 600 mm Metric



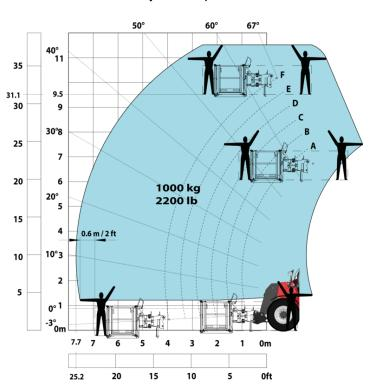
Machine on tyres with 3-hook jib 13500 kg (Metric)



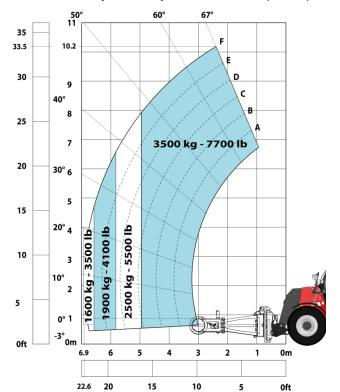
Machine on tyres with forks LC 1200 mm Metric



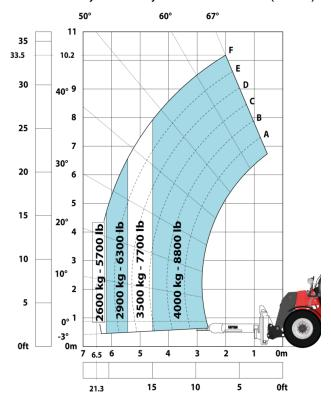
Machine on tyres with platform Metric



Machine on tyres with tyre handler TH 51 (Metric)



Machine on tyres with cylinder handler CH 4 (Metric)







Head Office

B.P. 249 - 430 rue de l'Aubinière 44150 Ancenis Cedex - France Tel: +33 (0)2 40 09 10 11 - Fax: +33 (0)2 40 09 10 97 www.manitou.com



This publication provides a description of the configuration versions and options for Manitou products, which may differ for equipment. The equipment presented in this brochure may be part of a series, as an option, or it may not be available, depending on the versions. Manitou reserves the right, at any time and without notice, to amend the specifications described and represented. The specifications provided do not bind the manufacturer. For more details, please contact your Manitou agent. This is not a contractually binding document. The presentation of the products is not contractually binding. List of specifications non-exhaustive. The logos as well as the visual identity of the company are owned by Manitou and cannot be used without authorisation. All rights reserved. The photos and diagrams contained in this brochure are only provided for consultation and information purposes.

MANITOU BF SA - Limited company with board of directors - Share capital: 39,668,399 euros - 857 802 508 RCS Nantes